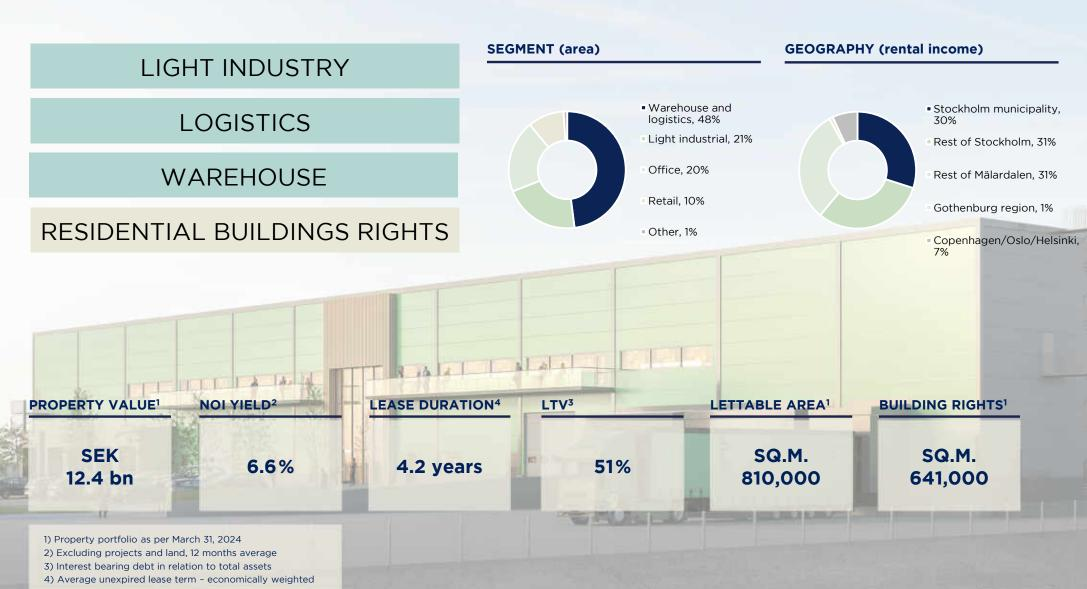


SNAPSHOT OF STENDÖRREN



STENDÖRREN HISTORY IN SHORT



2016

PROPERTIES 2015 2014

2.2

31

Listed on Nasdag Stockholm, First North

- ~30.000 sqm completed LTM
- ~55.000 sqm ongoing...
- ...adding ~75 MSEK in NOI

Geographic expansion

(west of Sweden, Copenhagen, Oslo and Helsinki)

Acquisition driven growth

Listed at Nasdag

Stockholm Mid cap



4 REASONS TO INVEST IN STENDÖRREN

STABLE CASH FLOW

- High yielding asset class
- Long leases
- Diversified tenant base

SUSTAINABLE GROWTH

- Growth locations Greater Stockholm and Mälardalen region
- E-commerce as growth driver
- · Rent levels increase in urban locations increasing demand and stable / decreasing supply

VALUE GROWTH IN PROJECTS

- ~640.000 sqm of building rights vs ~810.000 sqm of standing assets (i.e. ~+80%)
- Conversion potential to residential among selected properties

FINANCE

- · Bank debt from leading Nordic banks
- Capital market based financing as complement

OPERATIONAL HIGHLIGHTS

Excluding bankruptcy of second largest tenant Exploria

✓ STRONG RENTAL INCOME AND NOI GROWTH

- Full effect from CPI-related rent increase
- 7% y-o-y NOI increase

✓ STRONG LETTING

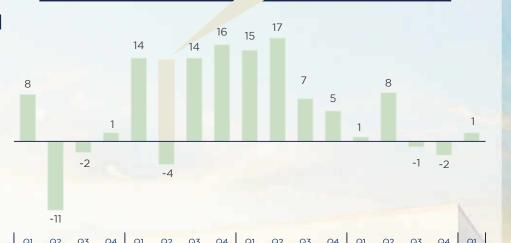
- Continued strong renegotiation of lease agreements 9% average increase on renegotiated leases
- Positive net letting during Q1 vacancy 7%

✓ STRONG SURPLUS RATIO

78% as of Q1 (12 month average)

✓ STRONG TRACTION WITHIN PROJECT DEVELOPMENT

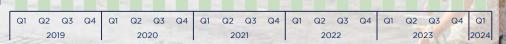
- Approx. 2,000 sqm completed during Q1 2024, fully let
- started of 1,200 sqm in Q1 2024, fully pre-let
- Approx. 54,000 sqm ongoing projects
- Ongoing and recently completed projects are expected to add approximately SEK 75m in net operating income, upon leasing and completion



SURPLUS RATIO (%)

NET LETTING (MSEK)

74 73 73 74 74 75 76 75 75 76 77 79 78 72 69 70 67 66 67 67



FINANCIAL HIGHLIGHTS

▼ REVALUATIONS EFFECTS FINANCIAL KEY FIGURES NEGATIVELY

LTM SEK -408m on property portfolio

✓ INTEREST-RATE RESILIANCE

- Approx 80% of interest-bearing debt hedged with a "Stibor" currently at 1.4%
- Average maturity of hedges 3.4 years

✓ ACTIVE BALANCE SHEET MANAGEMENT

- Approx SEK 500m reduced capital market based financing 2023
- · Additional secured bank lending at lower cost limits dependency on capital market based financing
- Strong liquidity SEK 650m

GREEN- AND SUSTAINABILITY LINKED LOANS

- 13% Green loans
- 30% Sustainability Linked Loans

ROE (%)



NAV GROWTH (%)



SUSTAINABILITY - ACHIEVEMENTS

CLIMATE IMPACT KG CO2/SQ.M



ENERGY INTENSITY KWH/SQ.M.



DISTRIBUTION OF ENERGY SOURCES



SDG FOCUS





















SUSTAINABILITY STRATEGY

OVERALL GOAL: NET ZERO CARBON EMISSIONS ACROSS OUR ENTIRE OPERATIONS BY 2040

OPERATIONAL

TARGET:

Suppliers of the company's property management and development activities are to sign Stendörren's Code of Conduct.

100% of all vehicles to be fossil fuel independent by 2025.

Avoid air travel wherever possible.

RESOURCE

TARGET:

Reduce energy intensity (kwh/sqm) by at least 30% by 2030 from the base year 2020.

70% of the propertyportfolio (Standing assets) in sqm will be environmentally certified in 2025.

100% of new development and major refurbishments are to have environmental certification.

Enable increased recycling of tenants' waste.

Minimize construction waste from new development <1% (landfill) 2030.

Reduce carbon footprint by having 100% fossil-free energy by 2030.

Reduce carbon footprint in new development by 40% kgCO2/sqm GFA by 2030.

ATTRACTIVE

TARGET:

Achieve a Net Promoter Score (eNPS) of at least 40 in the semi-annual employee survey.

Equality and diversity among all professions with the goal to always have a gender balance within the borders 40/60 in management positions.

Continuous work against discrimination.

Annual follow-up and feedback on equality and non-discrimination.

100% of employees are to have completed training in Stendärren's Code of Conduct.

FUTURE PROOFING

TARGET:

TCFD reporting – Report following several TCFD recommendations.

SBTi - Validate Stendörren's net-zero target according to Science Based Targets initiative.

SOCIAL RESPONSIBILITY

TARGET:

Create job opportunities for categories of individuals that tend to have difficulties to find employment.

-23.1%

Reduction of energy intensity (kvh/kvm) as of 31 March, 2023, compared with base year 2020

61.5%

Environmentally certified area out of total area, as of 31 March, 2023

SUSTAINABILITY OFFERING

Solar panels

Concrete & asphalt with reduced CO2 footprint

Particle cleaning building envelope

BREEAM certification

Energy performance up to 80% below required level

Recycling of construction material

Timber frame

Geothermal heating

Charging stations

Biodiversity



FUTURE FOCUS FOR PROFITABLE GROWTH

INCREASED GROWTH FOCUS FOLLOWING LEASE WITH THE SWEDISH FORTIFICATIONS AGENCY, NEW PROJECTS ADDED TO PIPELINE AND SECURED COST OF CAPITAL

ASSET MANAGEMENT

- Capitalise on embedded rental growth potential given the asset class in growing macro- / urban micro locations
- Continue operational improvements (ref: vacancy and surplus ratio development)

DEVELOPMENT

- Develop existing building rights of zoned land in growth areas (~640.000 sqm vs existing portfolio of ~810.000 sqm)
- Infills, brown field and green field projects, mainly on pre-let basis
- ~50.000 sgm ongoing projects representing additional ~75 MSEK in NOI

ACQUISITIONS

- Acquire yielding single assets / small portfolios off market
- Expand in greater Stockholm and Mälardalen
- Obtain critical mass in new markets

FINANCE

 Continue balance sheet management - i) liquidity added from low cost secured bank financing and ii) further reduction of capital market based financing





INTRODUCTION

BUSINESS IDEA

Stendörren creates profitable growth in net asset value by managing, developing and acquiring properties

Focus on logistics, warehouse and light industrial properties, primarily within the Stockholm region and other markets that are considered attractive over time

In addition, Stendörren develops residential building rights in the existing portfolio, for in-house development and management

MARKET OPPORTUNITY

The properties are strategically located in growth areas (population and economic), mainly in Greater Stockholm and the Mälardalen region

Growing e-commerce increases the demand for logistic and warehouse properties, especially in urban locations, to meet consumer demand on short delivery times

Rent levels are increasing, as demand for logistics and light industrial premises in urban locations increases, while supply is decreasing due to conversions to other use

FINANCIAL **OBJECTIVES**

Return on equity of at least 12% EPRA NAV growth of at least 15 % p.a.

Interest coverage ratio of at least 2.0 x Equity ratio shall be 35% (never lower than 20%)

4 REASONS TO INVEST IN STENDÖRREN

1.

STABLE CASH FLOW

- High yielding logistics, warehouse and light industrial properties with long leases
- Diversified tenant base of both well-established small to medium size companies and large multinational businesses from different industries

2.

SUSTAINABLE GROWTH

- Properties strategically located in growth areas such as Greater
 Stockholm and the Mälardalen region
- Growing e-commerce increases the demand for logistic and warehouse properties, especially in urban locations, to meet consumer demand on short delivery times
- Rent levels are increasing as demand for logistics and light industrial premises in urban locations increases. While supply is decreasing with urbanization leading to conversions to other use
- Further growth via acquisitions and operational improvements

3.

VALUE GROWTH IN PROJECTS

- Development of prime logistics, as well as infill development of light industrial assets
- In addition, the conversion of selected properties for residential use provides further upside potential

4.

FINANCE

- Bank debt from several of the leading Nordic banks
- Capital market based financing as complement (senior unsecured bonds and hybrid bonds)
- Finance policy to balance risk (leverage and refinancing risks)

1. STABLE CASH FLOW

DIVERSIFICATION WITH FOCUS ON GREATER STOCKHOLM

PROPERTY PORTFOLIO OVERVIEW

- Stendörren has a property portfolio of SEK 12,400m, with a property yield of 6.6% as per 31 March 2024
- Rental value² of SEK 882 with an economic occupancy rate of 93% as per 31 March 2024
- Lease agreements that were renegotiated during the period led to an increase in rental values of 9%, on weighted average (Q1 2024)

PROPERTY DISTRIBUTION

SEGMENT (area)

Warehouse and logistics, 48% Light industrial, 21% Office, 20% Retail, 10% Other, 1%

The majority (69%) of the property portfolio

area consists of warehouse, logistics and

light industrial properties

GEOGRAPHY (rental income)



Greater Stockholm

- Stockholm, 30%
- Upplands-Bro, 13%
- Botkyrka, 5%
- Täby, 3%
- Södertälje, 4%
- Nacka, 3%
- Järfälla, 3%

Other Mälardalen

- Västerås, 8%
- Enköping, 5%
- Uppsala, 4%
- Eskilstuna, 4%
- ESKIISTUIId, 4%
- Flen, 3%
- Other 9%

Copenhagen 4% Oslo 1% Helsinki 1%

The main part of the property portfolio, by rental income, is located in Greater Stockholm and the surrounding regions

TENANTS/PROPERTY (area)



The tenant base is diversified and consists of both well-established small to medium sized companies and large multinational businesses from different industries

1) Excluding projects and land, 12 months average 2) Estimated earnings capacity as of April 1, 2024 3) Capital goods e.g car dealerships

1. STABLE CASH FLOW - CONTINUED

DIVERSIFIED TENANT BASE

LARGEST TENANTS AS PER Q1 2024

			Charles Inch
Tenant	Rental income, SEKm	Rental area, th. sq.m.	Share of total rental income
Coop Logistik AB	69	130	9%
Åtta.45 Tryckeri AB	14	11	2%
Mountain Top	12	9	2%
Stockholm Vatten AB	12	7	1%
Unilever Europe BV	12	13	1%
Södertälje Industriservice AB	11	14	1%
Bactiguard AB	10	4	1%
Sätra Motorcenter AB	10	6	1%
Onitio Sverige AB	10	5	1%
Hedin Mölndal Bil AB	8	3	1%
Sum	169	203	21%

LEASE MATURITY BY RENTAL INCOME

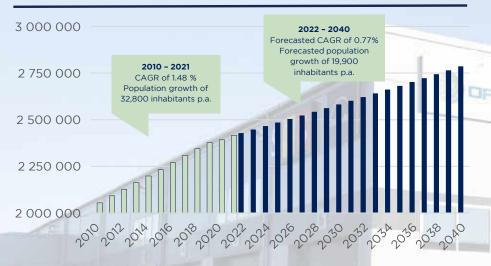


- Stendörren has an attractive and well-diversified tenant base
 - Some 800 individual tenants
 - Well-established small to medium sized companies and large multinational companies
 - Tenants represent a variety of industries
- Largest tenant is Coop that contributes 9% of total rental income
- Top ten tenants contribute 21% of total rental income
- The weighted average unexpired lease term is 4.2 years

2. SUSTAINABLE GROWTH

WHY FOCUS ON THE STOCKHOLM REGION?

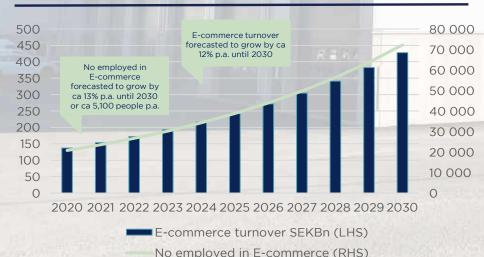
POPULATION STOCKHOLM REGION



STOCKHOLM REGION

- The gross regional product in Stockholm per capita is ca 40% higher than the national average
- The Stockholm county has the highest portion of the population nationwide shopping on-line, as well the highest average spend

Forecasted E-commerce turnover & employment - Sweden



E-commerce & Real estate market implications

- E-commerce is forecasted to account for 40% of retail turnover by 2040 (nationwide) with E-commerce logistics expected to need 2.4x the logistics space versus traditional logistics for brick-and-mortar retail
- Over the last 20 years the available stock of light industrial, logistics and warehouse assets has remained stable in the wider Stockholm region, whilst significantly reduced in city-fringe locations, whilst the population has grown with approx. 30%
- Growing demand coupled with lagging supply are factors that could continue to push rents higher

Sources: SCB, Swedish Trade Federation, PostNord/HUI, CBRE

3. VALUE GROWTH IN PROJECTS

PROJECT PORTFOLIO WITH LARGE POTENTIAL

Municipality	Envisaged main use	Estimated building right sq. m. ¹	Status Zoning	Estimated Possible Construction Start ²
Upplands-Bro	Logistics	377 000	Within current zoning	2024-2025
Flen	Logistics	55 000	Within current zoning	2024-2025
Södertälje	Logistics	42 200	Within current zoning	2024-2025
Frederikssund	Light industrial	5 800	Within current zoning	2024-2025
Nynäshamn	Light industrial	5 000	Within current zoning	2024-2025
Eskilstuna	Logistics	5 000	Within current zoning	2024-2025
Enköping	Light industrial	2 000	Within current zoning	2024-2025
Västerås	Light industrial	2 000	Within current zoning	2024-2025
Göteborg	Light industrial	2 000	Within current zoning	2024-2025
Järfälla	Light industrial	2 000	Within current zoning	2024-2025
Botkyrka	Light industrial	2 000	Within current zoning	2024-2025
Upplands-Bro	Light industrial	1 500	Within current zoning	2024-2025
Uppsala	Light industrial	1 300	Within current zoning	2024-2025
Botkyrka	Residential	80 000	Within current zoning	2025-2026
Sollentuna	Residential	7 000	Zoning change ongoing	2025-2026
Botkyrka	Light industrial	3 700	Within current zoning	2026-2027

- Fully developed up to an additional 641,000 sqm can be created, evidencing a substantial growth potential in the portfolio
- · The vast majority of the building rights are located in the greater Stockholm region
- · The aim is to develop the project pipeline on a pre-let basis why the timing of possible construction start depends on the pace of leasing activities

¹⁾ GFA, may deviate from what is technically and commercially viable

²⁾ Start of first phase, projects may include several phases. Note that Stendörren aims to construct on a partially or fully pre-let basis, which is why the timing of construction activities depends on the pace of leasing activities

3. VALUE GROWTH IN PROJECTS - CONTINUED

ONGOING AND COMPLETED PROJECTS Q1 2024

Property	Description	Estimated completion ¹	Size sq. m.²	Estimated investment ³ SEKm	Current Phase
Filmremsan 2	Reconstruction	Q3 2024	2 400	37	Construction started
Stenvreten 8:37	New logistics	Q4 2024	9 500	158	Construction started
Svavelhöjvej 2, Köpenhamn	Extension light industrial	Q4 2024	3 300	50	Construction started
Almnäs 5:23	New light industrial	Q1 2025	2 300	52	Design and planning
Viby 19:30	New light industrial	Q1 2025	1200	36	Design and planning
Viby 19:66	New logistics	Q2 2025	5 200	115	Design and planning ⁴
Almnäs 5:23	New logistics	Q2 2025	17 000	272	Design and planning ⁴
Romberga 23:17	New light industrial	Q2 2025	2 700	54	Design and planning 4
Nygård 2:17 (GreenHub)	New light industrial	Q2 2025	2 300	53	Design and planning ⁴
Nygård 2:17 (GreenHub)	New light industrial	Q3 2025	3 400	78	Design and planning ⁴
Båglampan 25	New light industrial	Q3 2025	4 300	105	Design and planning ⁴
Total ongoing projects			53 600	1 010	
Total excluding tenant impr	ovement and refurbish	ments	51 200	973	

Property	Description	Completion	Size, sq. m. ²	Estimated investment ³ SEKm
Almnäs 5:23	New logistics	Q2 2023	11 900	175
Viby 19:66	New logistics	Q2 2023	6 300	121
Hjulsmeden 1	New light industrial	Q3 2023	2 700	48
Almnäs 5:24	New light industrial	Q3 2023	2 300	47
Librobäck 21:3	New light industrial	Q4 2023	2 300	51
Elementet 1	Tenant improvement	Q4 2023	3 400	47
Almnäs 5:24	New light industrial	Q1 2024	2 300	49
Total completed proje	ects	-	31 200	538
Total excluded tenant	t improvements		27 800	491

- 1) Note that Stendörren primarily aims to commence construction on a partially or fully pre-let basis, which is 3) Includes book value of land for new production why the estimated date of completion depends on the date of leasing and the start of construction
 - 2) GFA (new production), NLA (tenant improvement)

 - 4) Building permit has been obtained

- Development projects within logistics, light industrial, and residential ongoing
- 31,200 sqm completed during last 12 months
- New projects started of 1,200 sqm in Q1 2024
- Ongoing and recently completed projects are expected to add approximately SEK 75m in net operating income. depending on the pace of leasing and completion

CASE STUDY

ALMNÄS - TRANSFORMING AN AREA

Overview

- Located in the coming logistics hub Stockholm Syd
- Close to Södertälje and ca 45km south-west of central Stockholm. Positioned close to major, e.g. E20 and E4
- Acquired 2015 from Peab. The buildings historically used by the army and were in quite poor condition
- In 2021 the work to relocated or evict the tenants in the existing buildings started
- The construction of the first building, 11,300 sqm of prime logistics space, started in early 2022 and it was completed and let to ISAB in Q2 2023
- High ambition in relation to sustainability via e.g. solar panels and wooden building frames where feasible

	Before Development (Q4 2019)	Fully Developed	
Lettable area	27,500 sqm	80,000 sqm	
Vacancy	35% / 9,715 sqm	N.a.	
Rent psm (p.a.)	2x vs before development		
Total rent (p.a.)	7x vs before development		

Work in progress - Partly old and partly new



Rendering of a fully developed area



3. VALUE GROWTH IN PROJECTS - CASE STUDIES

STENVRETEN 8:37 - "ADVANIA DREAM HOUSE"

Overview

- Stendörren's existing tenant Advania decided to significantly expand their Enköping premises during the fall of 2023
- Construction is ongoing of 9,500 sqm of state of the art logistics premises with estimated completion during December 2024
- Estimated investment of SEK 152m
- The tenant has signed a 10-year lease agreement for the entire building
- Very high sustainability targets, BREAAM-SE Excellent, NOLLCO2 (net-zero climate impact), maximized solar panels. geothermal heating, free cooling and electric vehicle charging
- The project is a testament to Stendörren's ability to meet the needs of existing as well as new tenants, even when the demand is very high coupled with a very short timeline

	Before Development (Q2 2013)	At completion (Q1 2025)	
Lettable area	480 sqm	9,500 sqm	
Total rent (p.a.)	9x vs before deve	9x vs before development	

Rent psm comparison not meaningful due to primarily open-air storage prior to development

Renderings of completed building



Original barrack and open air storage





RESIDENTIAL CONVERSIONS

TEGELBRUKET - TRAVERSEN - SKRUBBA - NYGÅRD

- · Identifying underutilized assets in urban locations with potential for residential development
- The assets have been acquired as cash flow generating properties
- As an example, the asset Tegelbruket was acquired in 2016 as a cash flow generating property, with significant value unlocked through rezoning allowing for residential construction on underutilized parking lot
 - Building permit obtained of 300 (out of 800 apartments), however, due to the prevailing economic
 conditions, Stendörren does not intend to commence the construction in the near future
- Traversen 14 & 15 Rezoning ongoing
- Skrubba Allé and Nygård -Investigating the conditions for pursuing a zoning plan for residential purposes

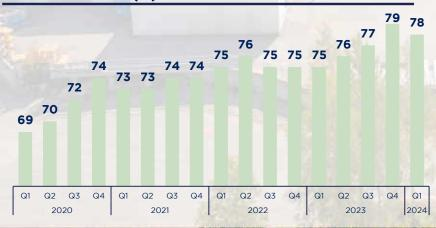
4. FINANCE

HIGHLIGHTS FROM Q1 REPORT

NET LETTING (MSEK)



SURPLUS RATIO (%)



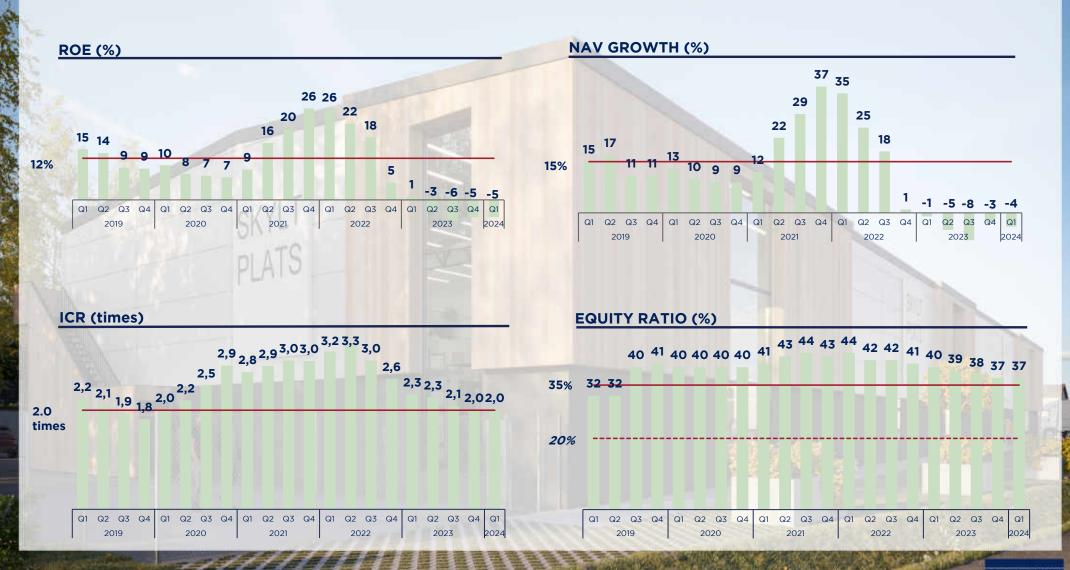
ECONOMIC OCCUPANCY (%)



COMMENTS

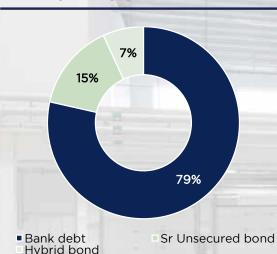
- √ High interest-rate hedging (approx. 80% of interest-bearing debt)
 and extended hedging with forward started swaps (average
 maturity of 3.4 years) give strong financial flexibility. Still strong
 liquidity ~SEK 650m
- ✓ Net letting of SEK 1.4m during January March 2024
- ✓ New and renegotiated lease agreements with an annual rental value of SEK 17m during Q1
- ✓ Lease renegotiations led to an increase in rental values of 9%

FINANCIAL TARGETS



DEBT FUNDING

DEBT FUNDING OVERVIEW



- Total interest-bearing debt amounts to SEK 6,961m
 - Bank debt of SEK 5.892m
 - Senior unsecured bond debt of SEK 1,100 m
- Stendörren uses several of the leading Nordic banks for debt sourcing. Typically, approximately 60% LTV bank financing
- Hybrid bond of SEK 513 million recognized as equity according to IFRS, with an interest rate of Stibor 90 plus 6.50% with a first redemption date in September 2024

LOAN MATURITY



- Repurchase of hybrid bond (almost 40% of outstanding amount) during Q1 2023
- Bond of SEK 700m maturing in April 2024 refinanced with green bond of SEK 500m maturing in December 2026
- Average loan maturity of interest-bearing debt of approximately 2.7 years
- Average interest rate of approximately 4.1% on total interest-bearing debt including derivatives as of March 31, 2024

INTEREST FIXING



- As of March 31, there was available liquidity of SEK 654, in terms of cash of SEK 599, and available credit facilities totaling SEK 55m
- 80% of the interest rates in the company's interest-bearing debt were hedged and the derivative portfolio is extended with forward started swaps

KEY EQUITY RATIOS AND OWNERSHIP OVERVIEW



% OF CAPITAL	% OF VOTES
40,6	58,0
10,2	14,5
12,7	7,1
8,6	4,8
3,8	2,1
3,0	1,7
2,8	1,6
2,4	1,3
2,1	1,2
2,0	1,1
13,4	7,1
	40,6 10,2 12,7 8,6 3,8 3,0 2,8 2,4 2,1 2,0

- The 3 largest shareholders EQT, Altira and SEB Investment Management, have together 64% of the capital and 80% of the votes
- Market cap as per 31 March 2024: SEK 5,225m
- The class B-share is currently trading at Nasdaq Stockholm Mid Cap
- Stendörren had 3,237 shareholders as per 31 March 2024
- Stendörren Real Estate AB is a company wholly owned by EQT Real Estate II

ASSESSED EARNINGS CAPACITY AS OF 1 APRIL 2024

- According to the company's assessment, the total rental income (after deductions for vacancies and discounts) on a rolling 12-month basis amounts to approximately SEK 882 million.
- The company also estimates that current property costs amount to approximately SEK – 186 million on an annual basis.
- The portfolio is thus expected to produce an operating net of approximately SEK 696 million as of 1 April 2024.

Assessed earnings capacity

Rental Income	882
Total Income	882
1016/2011	V
Operating Expenses	-132
Maintenance Costs	-27
Property Tax	-27
Net Operating Income	696
Central Administration	-80
Financial Income and Expenses	-284
Lease Expenses / Ground Rent	-10
Income from Property Management	323